

APPLICATIONS

Ideal for:


- Adding that waterfall and ambience to your backyard pool or alfresco entertaining area
- · Water features and ponds



WHY CHOOSE THE Davey Cascade Waterfall?

Available in 12 different models the Davey Cascade Waterfall product line can suit different wall-mounting requirements. One unit by a small pump and filter combination provides you with a vibrant colourful LED waterfall which adds to your backyard oasis, visual interest whilst providing a soothing sound of flowing water and moist fresh air.

- Steady and even flow produces state of the art artificial waterfall
- Inbuilt water-proof LEDs adds colours to water (Standard on all models)
- LED lights are powered by external 12V DC, which is safe and reliable
- The LED's can be operated through panel or remote control with 10 different lighting patterns available
- Different lengths of lips in different models can fit various sized brick and constructed walls for installation
- Multiple water descents can share the same controller
- · LED Light control box & remote, sold separately



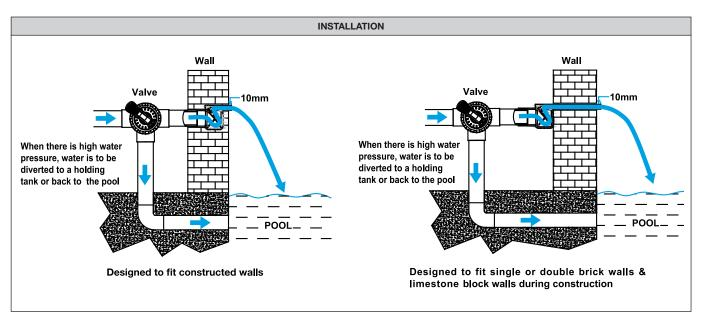


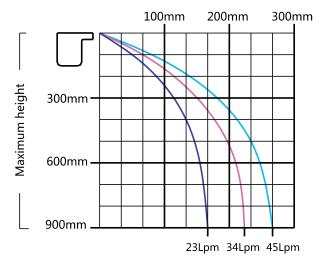


Davey Cascade Waterfall

PRODUCT INFORMATION & DIMENSIONS									
Model No.*	Connection Size		A mm	B mm	C mm	D mm	Power	Volts	
PB300-25(L)	1.5 inch	40 mm	306	138	76	25	4W	DC12V	
PB300-150(L)	1.5 inch	40 mm	306	263	76	150	4W	DC12V	
PB300-230(L)	1.5 inch	40 mm	306	343	76	230	4W	DC12V	
PB600-25(L)	1.5 inch	40 mm	606	138	76	25	8W	DC12V	
PB600-150(L)	1.5 inch	40 mm	606	263	76	150	8W	DC12V	
PB600-230(L)	1.5 inch	40 mm	606	343	76	230	8W	DC12V	
PB900-25(L)	1.5 inch	40 mm	906	138	76	25	12W	DC12V	
PB900-150(L)	1.5 inch	40 mm	906	263	76	150	12W	DC12V	
PB900-230(L)	1.5 inch	40 mm	906	343	76	230	12W	DC12V	
PB1200-25(L)	1.5 inch	40 mm	1206	138	76	25	17W	DC12V	
PB1200-150(L)	1.5 inch	40 mm	1206	263	76	150	17W	DC12V	
PB1200-230(L)	1.5 inch	40 mm	1206	343	76	230	17W	DC12V	

 $[\]mbox{\ensuremath{\star}}$ Standard rear feed. 90° PVC Elbows are supplied for bottom feed applications.





APPROXIMATE PROJECTION OF THE WATER SHEET PER 300MM OF WATERFALL LENGTH

Davey Cascade Waterfall LED LIGHT CONTROL BOX					
Model No.	Description				
KZD60	Davey Cascade Waterfall LED Light Control Box				

With INPUT of AC 100-240V/50-60Hz & OUTPUT of DC12V/60W, it provides for 10 different light patterns on the Davey Cascade Waterfall LED Bar.

Working Temperature	-20~+40°C				
Input	AC 100 - 240V 50/60Hz				
Output	DC 12V, 60W				

- LED Light Control Box comes with a 2 metre 10 amp 240V plug and lead
- The Davey Cascade Waterfall unit comes with a 3 metre 12V DC cable for connection to the LED Light Control Box





davey.com.au | daveynz.co.nz